


# Household Laundry Guide

### STAIN REMOVAL

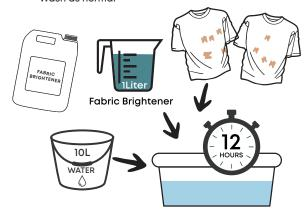
#### SPOT TREAT STAINS BEFORE WASHING

Spot treat with Laundry Bar or Stain Remover, then wash as normal



#### PRE-SOAK (IF HEAVILY SOILED) - COLOR-SAFE

- Add 1L of Fabric Brightener for every 10L of water
- Soak overnight (12 Hours).
- Use gloves
- Wash as normal



## **STEP 1: WASH IN MACHINE**

60 ml Fabric Brightener (color-safe) Is your machine >10kg capacity? 30 ml Laundry Powder Double the measurements to: 60ml Laundry Powder FABRIC 120 ml Fabric Brightener 240 ml Fabric Softener 60 ml LAUNDRY Use scoop 30ml **POWDER** 120 ml Fabric Softener 00 TRAY FABRIC SOFTENER

## STEP 2: HANG, DRY AND FRESHEN

- 1. Hang clothes to dry
- Shake Freshening Spray
- Spray liberally to add a light fragrance to clothes



Do maintenance on your machine every 6 months

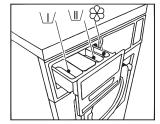
**TIPS** 

- Clean inner rubber parts of machine door regularly
- Separate colors & whites to prevent bleeding

#### **MACHINE GUIDE**

If Laundry Powder sticks to the tray, pour warm water or add directly to drum.

> Washing machines may differ. Follow your machine's guidelines.





Tea/Coffee - Pour boiling water over Specific Stains:

Blood/Vomit/Urine - Do not wash in warm water. stain, then follow-up with Laundry Bar. Soak in cold water and 1L Fabric Brightener to 10L water. Add baking soda to machine (100g).

Tomato - White vinegar, then wash. Or soak in Laundry Powder and water. Then wash.

Grease/Oil - Spot treat with Laundry Bar, or sprinkle Laundry Powder directly on stain, wash in warm water.